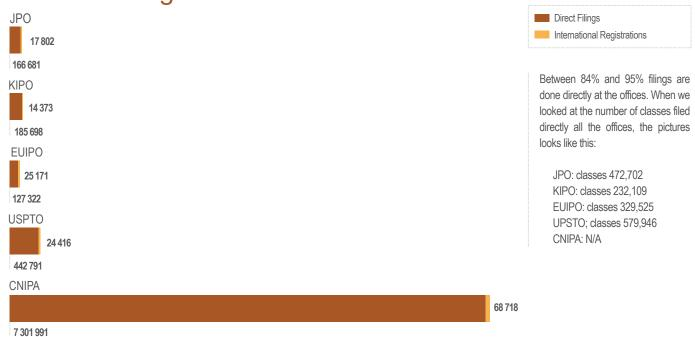


TM5Common
Statistical
Indicators



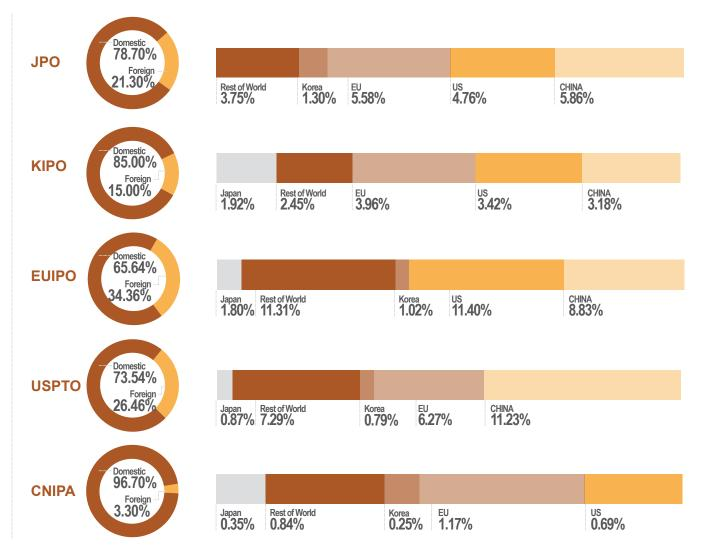


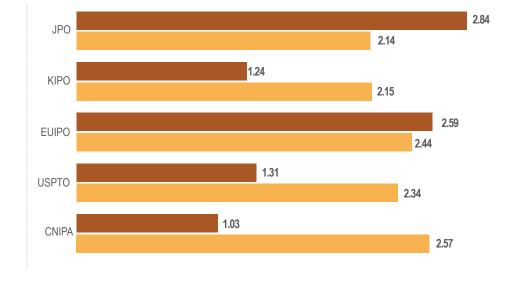
Trademark filings



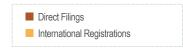
Trademark application by origin

This overview shows where the major part of trademark applications come from. The filings that are not filed by owners of the domestic market are split by filings coming from the partner countries or those filed by owners located from other parts of the world.





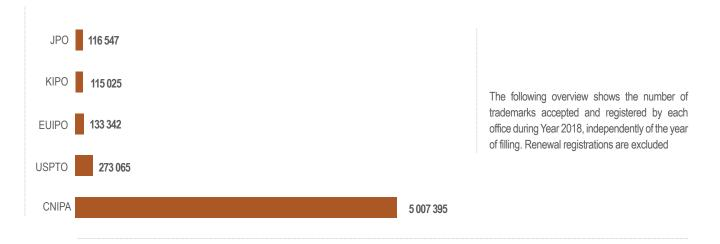
Average number of classes per application



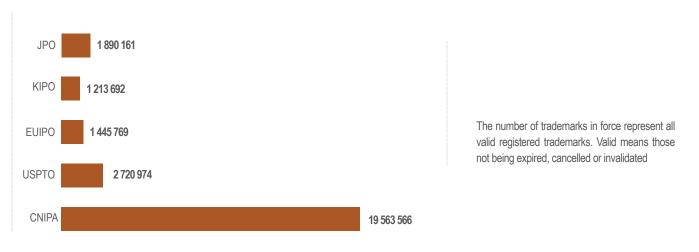
A difference can be observed by trademark office by the number of classes included per application. The international registrations related to JPO, KIPO and USPTO have on average more classes included in each application.

EUIPO has slightly more classes included per direct application than compared to International registrations.

Trademarks registered



Trademarks in force



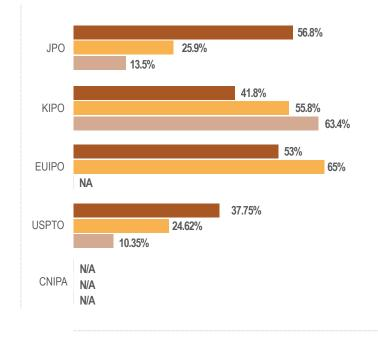


Oppositions files



Upon publication or registration of trademark application, a proprietor of an earlier trademark may file an opposition notice. The oppositions lodged are the total number of opposition notices received during the Year 2018.

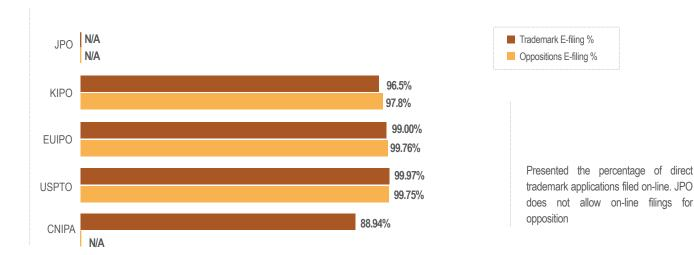
Renewal rates





A trademark is registered for a given period of time (generally 10 years) from the filing date of application. The trademark may then be renewed for another period.

E-filing%



Common
Statistical
Indicators2018

and the second